

Glassboard and Glass Wall

ΕN

Collection

Our glassboards are glass writing boards with magnets. With 18 different colours, they add a lively touch to any interior. • Can be levelled in a flash thanks to the Chameleon magnetic.

- Mounting system.
- Extra clear, low-iron safety glass.
- Magnetised for glassboard magnets.



N4 05



Chameleon Glassboards and Glass Walls feature extra clear, low-iron glass. As opposed to normal glass, these products do not have a green hue. As such, the 18 different glassboard colours will come out perfectly.

backing sheet. Wall depth: 5 mm. connect multiple panels. available in 18 different colours.





Specifications and colours

Material: tempered safety glass, extra clear.


- Thickness: 4-mm glass with 0.4-mm galvanised
- **Use:** The panels are suitable for dry-erase markers and are magnetised for glassboard magnets.
- Finish: All edges feature a matte finish.
- **Installation:** The panels can be mounted on the wall using our certified magnetic mounting system. This makes it easy to ensure the panels are level and allows you to quickly
- **Colours:** Chameleon Glassboards and Glass Walls are


Breeze G100	Wolf G109
Sky G101	Chocolate milk G110
Frost G102	Tuscany G111
Steel G103	Ochre G112
Subtle G104	Buttery G113
Just G105	Vanilla ice G114
Thyme G106	Raspberry G115
Gum tree G107	Blush G116
Jade light G108	Hint of pink G117


Glassboard

Single Glassboard suitable for horizontal and vertical orientation thanks to the Chameleon magnetic mounting system.

Product number	Name	Dimensions
14800.300 (+ colour code)	Glassboard	100x100 cm
14800.301 (+ colour code)	Glassboard	100x150 cm
14800.302 (+ colour code)	Glassboard	100x200 cm





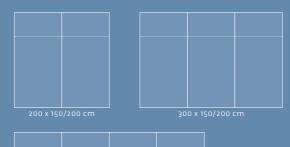





Glass Wall

Sets of multiple glassboards that can be mounted as a single, connected wall surface. The panels can be linked easily thanks to the Chameleon magnetic mounting system. Using additional Chameleon Glassboards (single panel) of the same height, the writing walls can be expanded in modular fashion.

Product number	Name	Dimensions	Panels
14800.310 (+ colour code)	Glass Wall	150x200 cm	2
14800.311 (+ colour code)	Glass Wall	150x300 cm	3
14800.312 (+ colour code)	Glass Wall	150x400 cm	4
14800.313 (+ colour code)	Glass Wall	150x500 cm	5
14800.320 (+ colour code)	Glass Wall	200x200 cm	
14800.321 (+ colour code)	Glass Wall	200x300 cm	3
14800.322 (+ colour code)	Glass Wall	200x400 cm	4
14800.323 (+ colour code)	Glass Wall	200x500 cm	5



400 x 150/200 cm



Disclaimer: This document was compiled with the utmost care. No part of this publication may be copied or reproduced without the express written consent of Smit Visual B.V. Smit Visual B.V. accepts no liability for errors or for any damages and/or losses incurred due to the use or abuse of information in this document.

Smit Visual B.V. Spaarpot 120-122 5667 KZ Geldrop The Netherlands

T +31(0)40 - 280 85 00
F +31(0)40 - 286 76 15
E info@smit-visual.nl
W chameleonwriting.nl

